
GL171X1:1 Gearless Traction Machine



POWERFUL, ENERGY-EFFICIENT PERFORMANCE

Cost-effective, gearless solution designed to fit through 30-inch doors

BENEFITS

- Energy-efficient operation; 90% electrical efficiency and can work with regenerative drives for further power savings
- · Excellent ride quality
- · Space-saving design

- · Low maintenance
- · Runs cool, no blower required
- Thoroughly tested before shipment to ensure a cost-effective operation

FEATURES

- 28 pole motor for a smooth, quiet operation
- Fits through a 30-inch door
- · Speed: Up to 500 fpm
- Capacity: Up to 3,500 lbs. at 50% counterweight Roping: 1 to 1, Single Wrap
- Grooving: Up to (8) -3/8" or (7) -1/2" ropes
- Designed for standard, regular lay rope, but can use high-strength IWRC rope
- Maintenance-free sealed bearings
- Available for both overhead and basement applications

- Can be mounted overhead (down-pull), basement (up-pull)
- Sub-bases available that can incorporate the Rope Gripper® and/or deflector sheaves
- Available with two independent braking systems, each capable of stopping and holding 125% capacity*
- Sheave shaft load: 25,700 lbs.
- Machine weight: 2,560 lbs.
- Buy America & Buy American



^{*} Hollister-Whitney's Rope Gripper® is recommended as the secondary/emergency brake system to accompany the primary disc brake.





MACHINE RATINGS FOR 1:1 APPLICATIONS

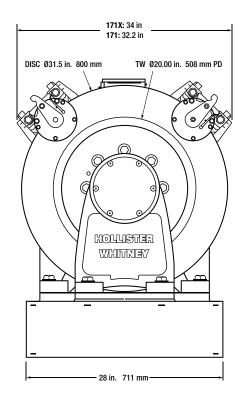
20" SHEAVE | 50% COUNTERBALANCE

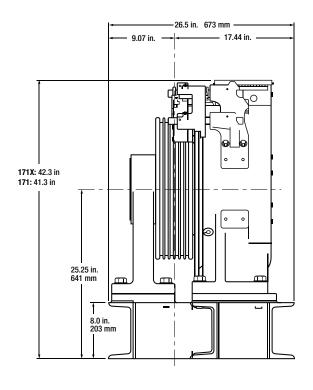
MODEL	LINE Voltage*	CURRENT	CAPACITY AT 50% COUNTERWEIGHT**		CAR SPEED		POWER	TORQUE		
	AC	AMPS	LBS	KG	FT/MIN	M/SEC	H.P.	FT-(LBS)		
GL171X	480	25.3	3500	1588	350	1.78	18.9	1481		
GL171X	480	25.3	3500	1588	300	1.52	16.2	1481		
GL171X	480	25.3	3500	1588	250	1.27	13.5	1481		
GL171X	480	21.7	3000	1360	350	1.78	16.2	1269		
GL171X	480	21.7	3000	1360	300	1.52	13.8	1269		
GL171X	480	21.7	3000	1360	250	1.27	11.5	1269		
GL171	480	34.8	2500	1134	400	2.03	19.7	1355		
GL171	480	34.8	2500	1134	350	1.78	17.3	1050		
GL171	480	16.4	2500	1134	200	1.02	9.9	1355		

1:1 SINGLE WRAP TRACTION 50% CWT APPLICATIONS									
	SPEED	CAPACITY	*ROPE BRAKE	VOLTAGE					
CI 474V	<350 fpm	3500 lbs.	Option	Low/High					
GL171X	400 fpm	2500 lbs.	Option	High					
	500 fpm	3500 lbs.	Option	High					

^{*} Secondary brake available without a rope gripper.

MACHINE DIMENSIONS





Weight = 2,560 lbs.



^{*} Contact HW for 208/220 line voltage applications.

^{**} Contact HW for 40% and 45% cwt. applications.